



SCHOOL PERFORMANCE FACT SHEET CALENDAR YEARS 2022 & 2023

Doctoral Certificate in Information Technology Management (Residential) – 32 weeks

On-Time Completion Rates (Graduation Rates)

Includes data for the two calendar years prior to reporting.

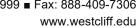
Doctoral Certificate in Information Technology Management (Residential) – 32 weeks

| Calendar Year | Number of Students Who Began the Program | Students Available for Graduation Number of On- Time Graduates | | On-Time Completion Rate |
|---------------|--|---|---|-------------------------------|
| 2022 | 0 | 0 | 0 | 0% |
| 2023 | 0 | 0 | 0 | 0% |

* "This program is new. Therefore, the number of students who graduate, the number of students who are placed, or the starting salary you can earn after finishing the educational program are unknown at this time. Information regarding general salary and placement statistics may be available from government sources or from the institution, but is not equivalent to actual performance data."

** The program starts in 2022. Two full year of data will be available in December 2025.

| Student's Initial: | Date: | <u></u> |
|-----------------------------|----------------------------------|--------------------------------|
| Initial only after you have | e had sufficient time to read ar | nd understand the information. |





Job Placement Rates (includes data for the two calendar years prior to reporting)

| Calendar Year | Number of Students Who Began the Program | Number of Graduates | Graduates Available for Employment | Graduates Employed in the Field | Placement Rate % Employed in the Field |
|------------------|--|------------------------|--|---------------------------------------|---|
| 2022 | NA | NA | NA | NA | NA |
| 2023 | NA | NA | NA | NA | NA |

You may obtain from the institution a list of the employment positions determined to be in the field for which a Student received education and training. This information is available to all students in both Admissions and Student Services Departments.

| Student's Initial: | Date: | |
|----------------------|-----------------------------|---|
| Initial only after y | ou have had sufficient time | e to read and understand the information. |

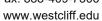
Gainfully Employed Categories (includes data for the two calendar years prior to reporting)

Part-Time vs. Full-Time Employment

| Calendar Year | Graduate Employed in the Field 20-29 Hours Per Week | Graduates Employed in the Field at Least 30 Hours Per Week | Total Graduates Employed in the Field |
|------------------|---|--|---|
| 2022 | NA | NA | NA |
| 2023 | NA | NA | NA |

Single Position vs. Concurrent Aggregated Position

| Calendar Year | Graduate Employed in the Field in a Single Position | Graduates Employed in the Field in Concurrent Aggregated Positions | Total Graduates Employed in the Field |
|------------------|---|--|---|
| 2022 | NA | NA | NA |
| 2023 | NA | NA | NA |





Self-Employed / Freelance Positions

| Calendar Year | Graduate Employed who are Self-Employed or Working Freelance | Total Graduates Employed in the Field | |
|------------------|---|---------------------------------------|--|
| 2022 | NA | NA | |
| 2023 | NA | NA | |

Institutional Employment

| Calendar Year | Graduate Employed in the Field who are Employed by the Institution, an Employer Owned by the Institution, or an Employer who Shares Ownership with the Institution | Total Graduates Employed in the Field |
|------------------|--|--|
| 2022 | NA | NA |
| 2023 | NA | NA |

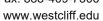
| Student's Initial: | Date: |
|---------------------------|---|
| Initial only after y | ou have had sufficient time to read and understand the information. |

License Examination Passage Rates

(includes data for the two calendar years prior to reporting)

| Calendar Year | Number of Graduates in Calendar Year | Number of Graduates Taking Exam | Graduates Available for Employment | Graduates Employed in the Field | Placement Rate % Employed in the Field |
|------------------|--|---------------------------------------|--|---------------------------------|--|
| 2022 | NA | NA | NA | NA | NA |
| 2023 | NA | NA | NA | NA | NA |

| License Examination Passag | ge Rates – NOT APPLICABLE | |
|-------------------------------|---------------------------------|-----------------------------|
| Student's Initial: | Date: | _ |
| Initial only after you have l | had sufficient time to read and | understand the information. |





Salary and Wage Information

(includes data for the two calendar years prior to reporting)

Annual salary and wages reported for graduates employed in the field.

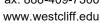
| Calendar Year | Graduates Available for Employment | Graduates Employed in Field | \$20,001 - \$25,000 | \$25,001 - \$30,000 | \$30,001 - \$35,000 | \$35,001 - \$40000 | \$40,001 - \$45,000 | \$45,001 - 50,000 |
|------------------|--|-----------------------------------|---------------------------|---------------------------|---------------------------|--------------------------|---------------------------|-------------------------|
| 2022 | NA | NA | NA | NA | NA | NA | NA | NA |
| 2023 | NA | NA | NA | NA | NA | NA | NA | NA |

| Calendar Year | Graduates Available for Employment | Graduates Employed in Field | \$50,001 - \$55,000 | \$55,001 - \$60,000 | \$60,001 - \$65,000 | \$65,001 - \$70,000 | \$70,001 - \$75,000 | \$75,001 - \$80,000 |
|------------------|--|-----------------------------------|---------------------------|---------------------------|---------------------------|---------------------------|---------------------------|---------------------------|
| 2022 | NA | NA | NA | NA | NA | NA | NA | NA |
| 2023 | NA | NA | NA | NA | NA | NA | NA | NA |

| Calendar Year | Graduates Available for Employment | Graduates Employed in Field | \$80,001 - \$85,000 | \$85,001 - \$90,000 | \$90,001 - \$95,000 | \$95,001 - \$100,000 | Over \$100,000 | No Salary Information Reported |
|------------------|---|-----------------------------------|---------------------------|---------------------------|---------------------------|----------------------------|-------------------|--------------------------------------|
| 2022 | NA | NA | NA | NA | NA | NA | NA | NA |
| 2023 | NA | NA | NA | NA | NA | NA | NA | NA |

You may obtain from the institution a list of the employment positions determined to be in the field for which a Student received education and training. This information is available to all students in both Admissions and Student Services Departments.

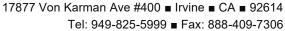
| Student's Initial: | Date: _ | | |
|---------------------------|-----------------------------|--------------------------|------------------|
| Initial only after y | ou have had sufficient time | e to read and understand | the information. |





Cost of Educational Program

| Total charges for the program for students completing on-time in 2022-2023: \$9,420. Additional | | | | | | |
|---|---------------------------------|----------------------------------|--|----------------------------------|--|--|
| charges may be incurred if the program is not completed on-time. | | | | | | |
| Student's Initial: Date: | | | | | | |
| Initial only after you have had sufficient time to read and understand the information. | | | | | | |
| | | | | | | |
| | | | | | | |
| | | | | | | |
| | Fee | deral Student Loa | n Debt | | | |
| | | | | | | |
| Calendar Most recent three | | The percentage of | The average | The percentage | | |
| Year | year cohort default rate, as | enrolled students in the year | amount of federal student loan debt of | of graduates in the year who | | |
| | reported by the | receiving federal | graduates who took | took out federal | | |
| | United State Department of | student loans to pay for this | out federal student loans at this | student loans to pay for this | | |
| | Education. | program | institution | program | | |
| 2022 | 0% | 0% | \$38,589.30 | 0% | | |
| 2023 | 0% | 0% | \$18,782.64 | 0% | | |
| 1771 | C . 1 . 1 1 C | | | 1 01 1 0 | | |
| ¹ The percentage of students who defaulted on their federal student loans is called the Cohort Default | | | | | | |
| Rate (CDR). It shows the percentage of this school's students who were more than 270 days (9 | | | | | | |
| months) behind on their federal student loans within three years of when the first payment was | | | | | | |
| due. This is the most recent CDR reported by the U.S. Department of Education. | | | | | | |
| | | | | | | |
| Student's Ini | tial: | Date: | | | | |
| Initial only after you have had sufficient time to read and understand the information. | | | | | | |



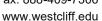
-ax: 888-409-7306 www.westcliff.edu



This fact sheet is filed with the Bureau for Private Postsecondary Education. Regardless of any information you may have relating to completion rates, placement rates, starting salaries, or license exam passage rates, this fact sheet contains the information as calculated pursuant to state law.

Any questions a student may have regarding this fact sheet that have not been satisfactorily answered by the institution may be directed to the Bureau for Private Postsecondary Education at 1747 N. Market Blvd, Suite 225, Sacramento, CA 95834, www.bppe.ca.gov, toll-free telephone number (888) 370-7589 or by fax (916) 263-1897.

| Student Name – Print | | |
|----------------------|--|--|
| | | |
| | | |
| Student signature | | |
| | | |
| | | |
| School Official | | |





Definitions

- "Number of Students Who Began the Program" means the number of students who began a program who were scheduled to complete the program within 100% of the published program length within the reporting calendar year and excludes all students who cancelled during the cancellation period.
- "Students Available for Graduation" is the number of students who began the program minus the number of students who have died, been incarcerated, or been called to active military duty.
- "Number of On-time Graduates" is the number of students who completed the program within 100% of the published program length within the reporting calendar year.
- On-time Completion Rate" is the number of on-time graduates divided by the number of students available for graduation.
- "150% Graduates" is the number of students who completed the program within 150% of the program length (includes on-time graduates).
- "150% Completion Rate" is the number of students who completed the program in the reported calendar year within 150% of the published program length, including on-time graduates, divided by the number of students available for graduation.
- "Graduates Available for Employment" means the number of graduates minus the number of graduates unavailable for employment.
- "Graduates Unavailable for Employment" means the graduates who, after graduation, die, become incarcerated, are called to active military duty, are international students that leave the United States or do not have a visa allowing employment in the United States, or are continuing their education in an accredited or bureau-approved postsecondary institution.
- "Graduates Employed in the Field" means graduates who beginning within six months after a student completes the applicable educational program are gainfully employed, whose employment has been reported, and for whom the institution has documented verification of employment. For occupations for which the state requires passing an examination, the six months period begins after the announcement of the examination results for the first examination available after a student completes an applicable educational program.
- "Placement Rate Employed in the Field" is calculated by dividing the number of graduates





gainfully employed in the field by the number of graduates available for employment.

- "Number of Graduates Taking Exam" is the number of graduates who took the first available exam in the reported calendar year.
- "First Available Exam Date" is the date for the first available exam after a student completed a program.
- "Passage Rate" is calculated by dividing the number of graduates who passed the exam by the number of graduates who took the reported licensing exam.
- "Number Who Passed First Available Exam" is the number of graduates who took and passed the first available licensing exam after completing the program.
- "Salary" is as reported by graduate or graduate's employer.
- "No Salary Information Reported" is the number of graduates for whom, after making reasonable attempts, the school was not able to obtain salary information.

www.westcliff.edu



The student has the right to cancel and obtain a refund of charges paid through attendance at the first class session, or the seventh day after enrollment, whichever is later. After the end of the cancellation

STUDENT'S RIGHT TO CANCEL

period, you also have the right to stop school at any time; and you have the right to receive a pro rata

refund if you have completed 60 percent or less of the scheduled hours in the current payment period

in your program through the last day of attendance.

To cancel the enrollment agreement or withdraw from the institution and obtain a refund, a written notice must be submitted to the Office of the Registrar: 17877 Von Karman Avenue, #400 Irvine,

CA 92614 or Fax. 888-409-7306.

For the students enrolled in distance education program, the student shall have the right to cancel the agreement and receive a full refund before the first lesson and materials are received. Cancellation is effective on the date written notice of cancellation is sent. If the institution sent the first lesson and materials before an effective cancellation notice was received, the institution shall make a refund within 30 days regardless if the student has returned all lessons and materials.

| Student Signature | Date |
|-------------------|--|
| | (Please choose the anticipated start date of your program) |

Student Cancel Policy:

1. A student can cancel a course and obtain a refund of charges paid through attendance at the first class session, or the seventh day after enrollment, whichever is later.

2. The course is completely taken off the student's transcript, with no record of ever registering for the course.

- 3. Your refund rights are described in the Refund Policy below. You will receive up to a 100% refund
- (minus) the application and registration fees.
- 4. To cancel your course(s), e-mail, mail or deliver a signed and dated copy of the "Notice to Cancel" form, which includes a written statement requesting to cancel to the University.